TOPIC CREATING MIND MAP USING MINDMEISTER

DR. SONAM BANSAL

ASSISTANT PROFESSOR

RAO LAL SINGH COLLEGE OF EDUCATION, SIDHRAWALI, GURUGRAM

MIND MAP

A Mind Map is a visual thinking tool, ideal for brainstorming, exploring ideas and presenting information in a uniquely visual way.

A Mind Map is a diagram for representing tasks, words, concepts, or items linked to and arranged around a central concept or subject using a non-linear graphical layout that allows the user to build an intuitive framework around a central concept.

BENEFITS OF MIND MAPPING

Mind Mapping basically avoids dull, linear thinking, jogging your creativity and making note taking fun again.

Mind Mapping removes the uncomfortable resistance of doing nothing.

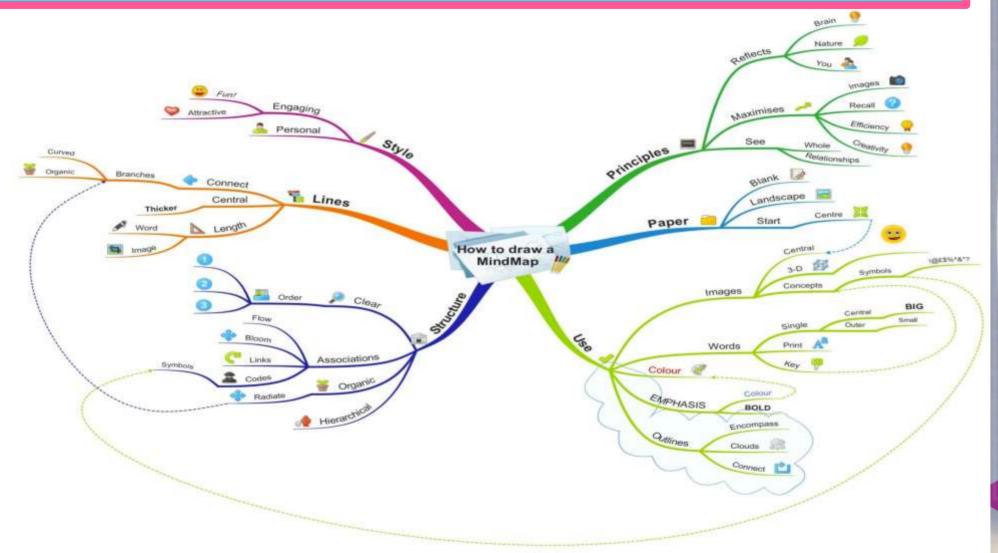
CAN USE MIND MAP FOR.....

- Brainstorming (individually or in groups)
- Problem solving
- Planning a particular topic
- Researching and Jot down information from multiple sources from pieces in to whole
- Presenting information from a single Platform
- Gaining insight on complex subjects
- Jogging your creativity
- Note Taking
- Studying and Memorization

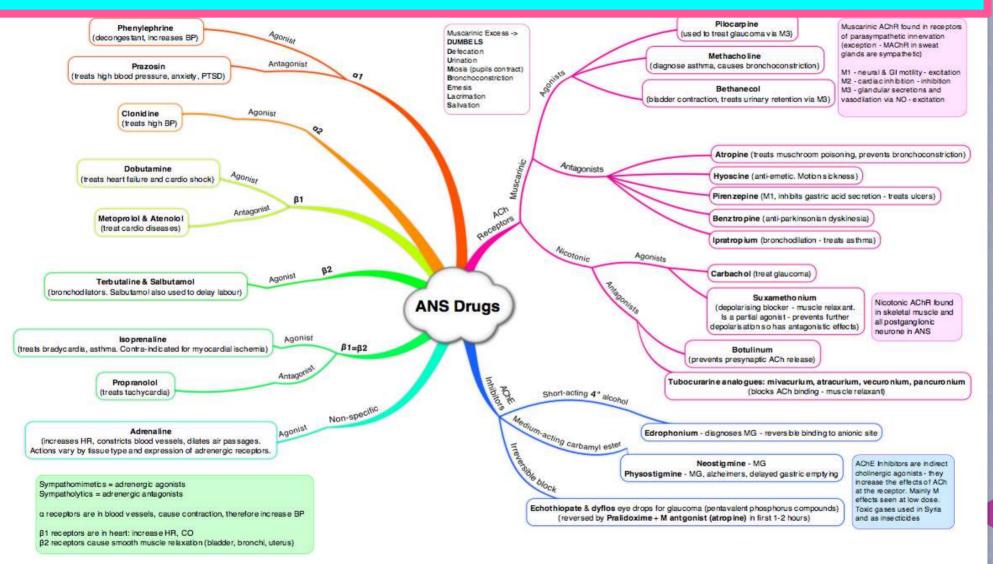
TOOLS OF CREATING MIND MAP

Mind manager **MindMeister Imind Map** Free plane Coogle **The Brain** X-Mind **Scapple Free Mind** Mapul Miro **CoMapping Mind App Popplet Text2 Mind Map Mind Note** Mind 43 Mindo **Big Mind** Mindomo **Storm Board Mind Genius Iblue Sky Mind Manager**

SAMPLE OF MIND MAP



SAMPLE OF MIND MAP



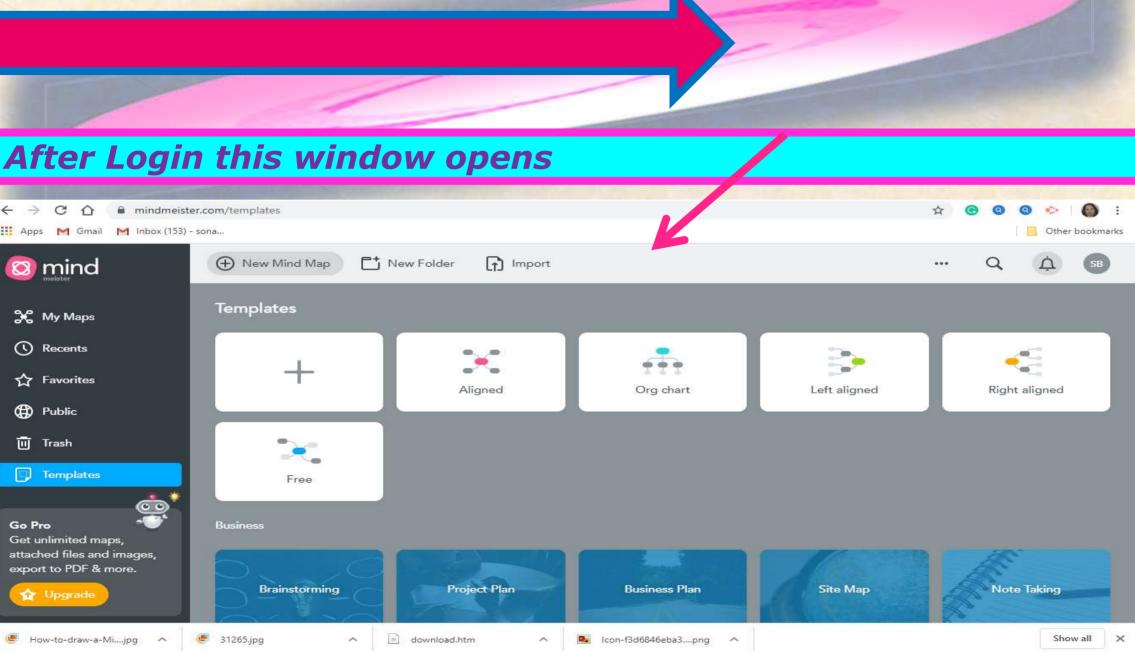
Dr. Sonam Bansal, Assistant Professor, Rao Lal Singh College of Education, Sidhrawali

MINDMEISTER

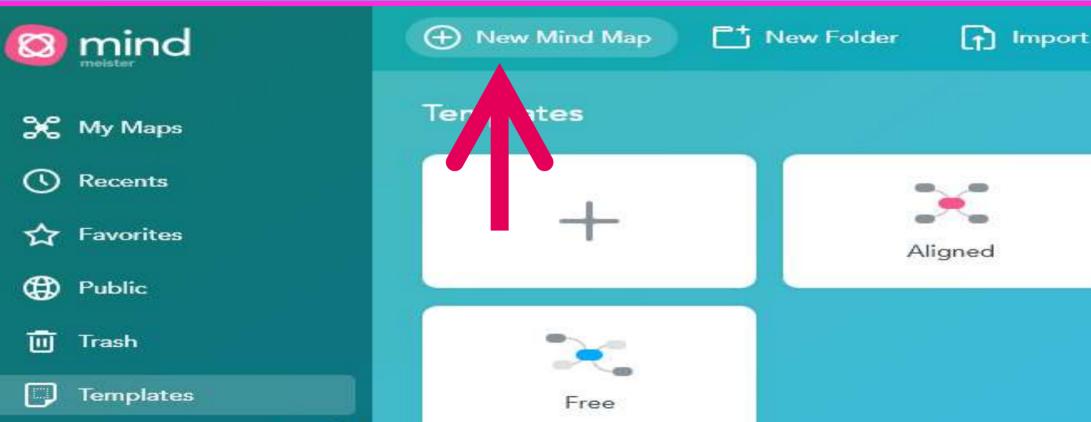
MindMeister is an online mind mapping application that allows its users to visualize, share and present their thoughts. Mind Meister was launched in 2007 by MeisterLabs, a software company founded by Michael Hollauf and Till Vollmer. Up to now, MindMeister has been used by more than 7 million users for creating mind Maps.

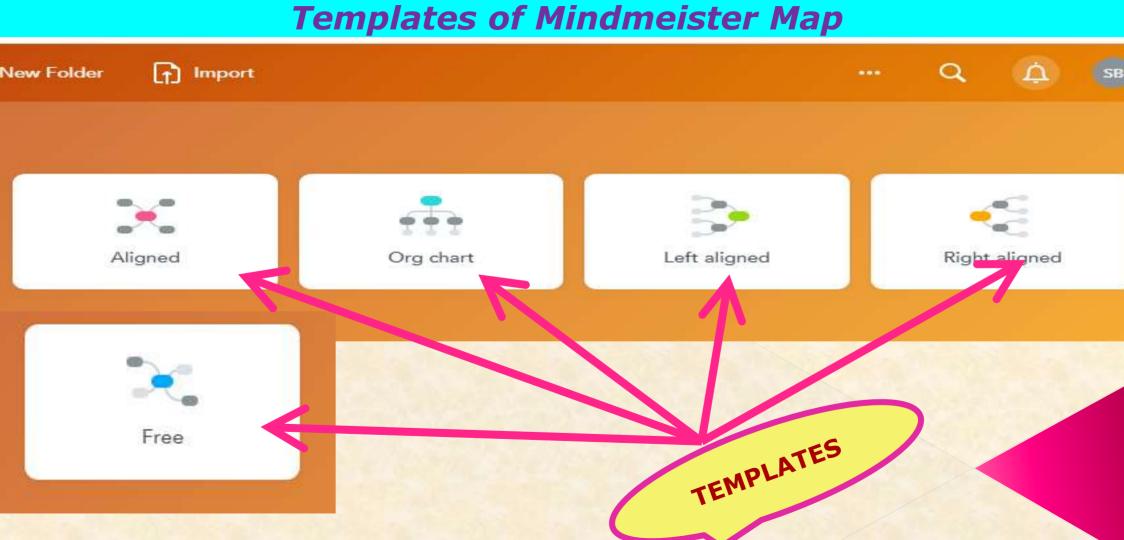
MINDMEISTER

First of all, Login to MindMeister's web app at www.mindmeister.com. This will redirect you to your dashboard.



Click on New Mind Map for creating your on template





Features of Mindmeister Map on the left hand side

FONT SIZE, Bold & Italic

Color (Text & Background)

Icons, images & Videos

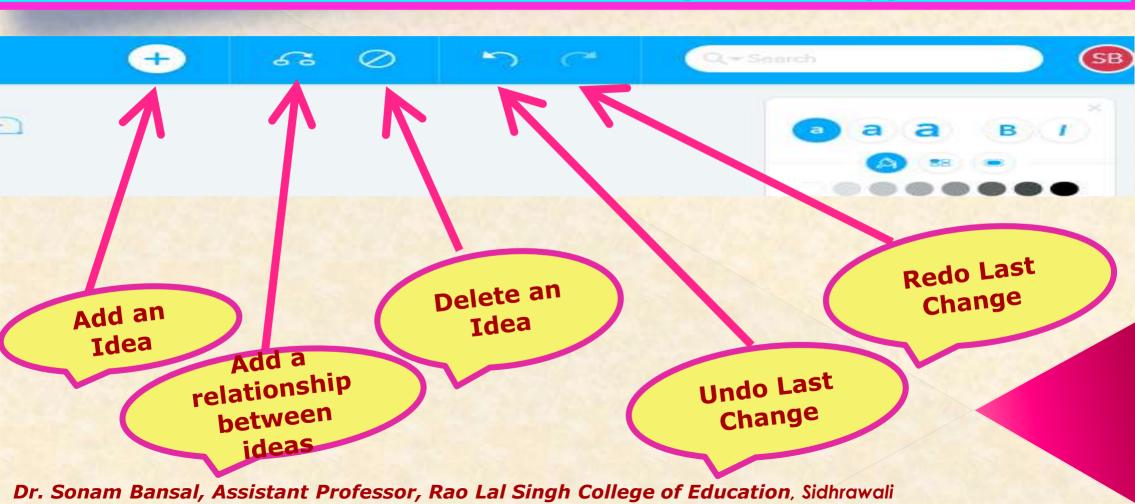
Spotlight Features

Notes, Comments, Links & Tasks

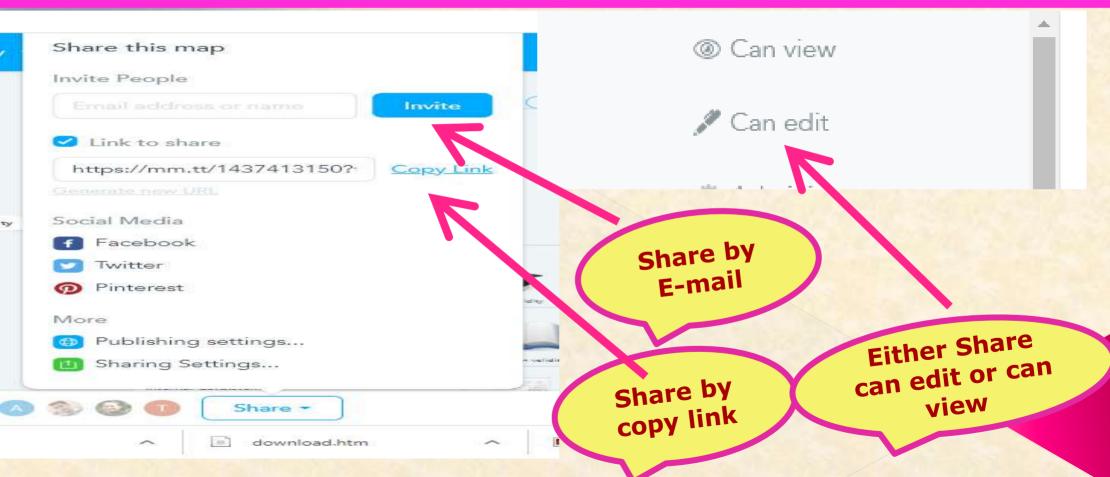




Task Features of Mindmeister Map on the upper side



Sharing of Mindmeister Map (Icon on Bottom)



EXAMPLE OF MINDMEISTER MAP



EXAMPLE OF MINDMEISTER MAP



PRACTICE BY YOUR SELF

THANKU